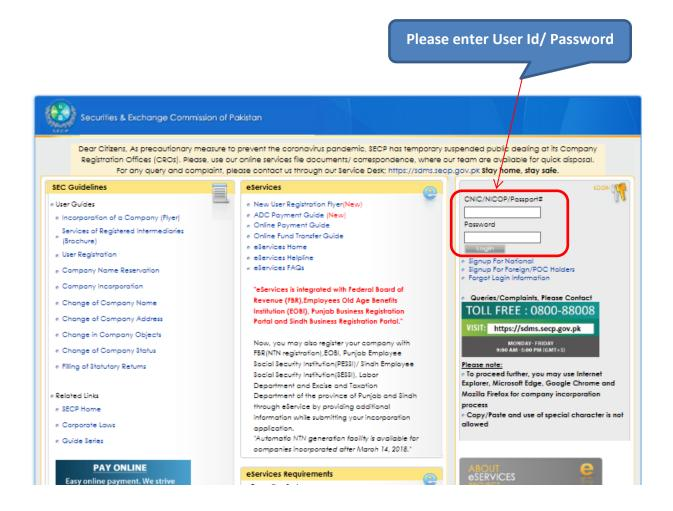


SECURITIES & EXCHANGE COMMISSION OF PAKISTAN

Anti-Money Laundering Department

User-Guide for Filing Online Annual AML/CFT Risk Assessment by Regulated Entities

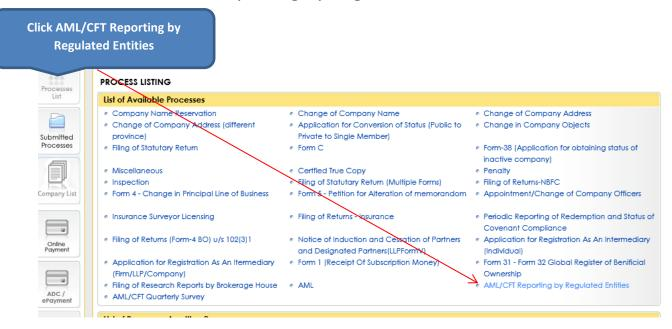
1. Enter User Id/Password.



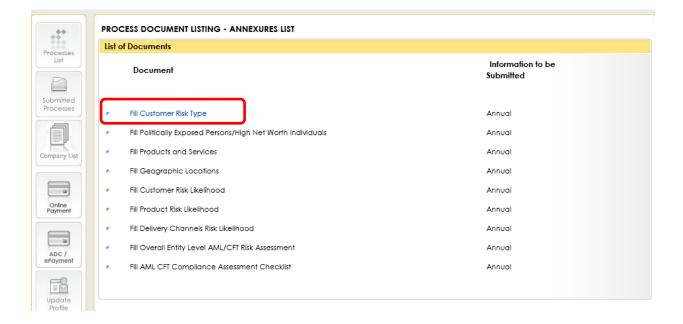
2. Click Login to enter Company account.



3. Click AML/CFT Reporting by Regulated Entities Process Link.



4. Click Fill Customer Risk Type.

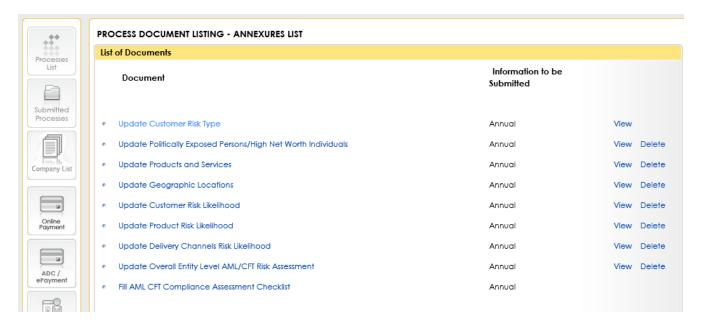


5. Fill the required information and press continue.

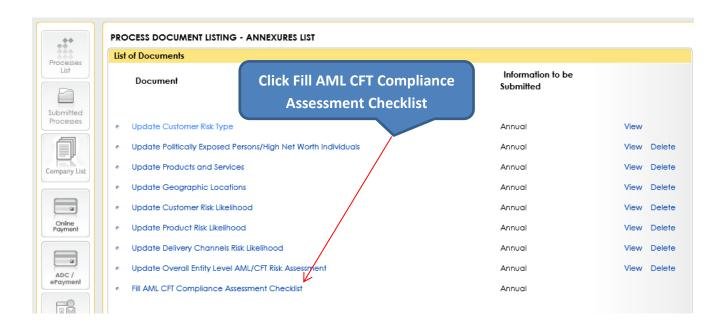
Company Information					
Name of Company					
Incorporation Number	-		Return Period	2020	
AML/CFT Risk Assessment					
*Date of Risk Assessment		*Reviewer			
*Assessment Period					
*Name of Financial Institution					
		*Complianc	Α		
*Type of Financial Institution	Select	Officer			
		*No of		_	
*Total Assets/Asset Size(mill.)		Employees			
Legal Persons					
Customer Type	Number of Customers/Policyholders	Total Amount on Deposit/Value of	Internal Risk Rating by RF)	
	Customers/Policynoiders	Trade (Buy and	Total Number Classified	Total Number Classified	Total Nu
		Sale)/Gross Premium	as Low Risk	as Medium Risk	Classified
Non-Resident Legal Persons					
Foreign Company					
Resident Legal Persons					
Listed Cmpanies					
Priavte Companies					
Limited Liability Partnerships					
Trusts/WAQF					
Cooperatives					
NGOs					
Mutual Funds					
Exchnage Companies					
Gov Contractors					
Other(as may be defined by RP)					
Accountants/Auditors/Tax Consultants					
Lawyers					
Real Estate Agents					
Gems/Jewellery Dealers					
Total Legal Persons					

Customer Type	Number of	Total Amount on Deposit/Value of Trade (Buy and Sale)/Gross Premium	Internal Risk Rating by RP			
	Customers/Policyholders		Total Number Classified as Low Risk	Total Number Classified as Medium Risk	Total Number Classified as High Risi	
Natural Persons						
Resident						
Non-Resident						
Total Natural Persons						
Legal Persons						
Resident						
Non-Resident						
Total Legal Persons						
Total Exposure						
Fill the require	d information					

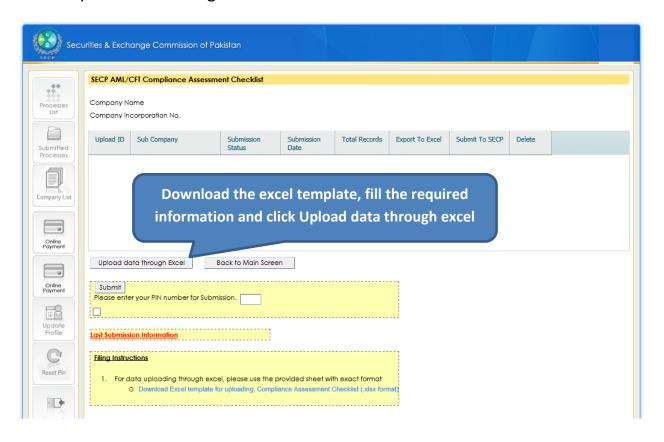
6. Just like the Sr#05, Fill all the remaining annexures and press continue button

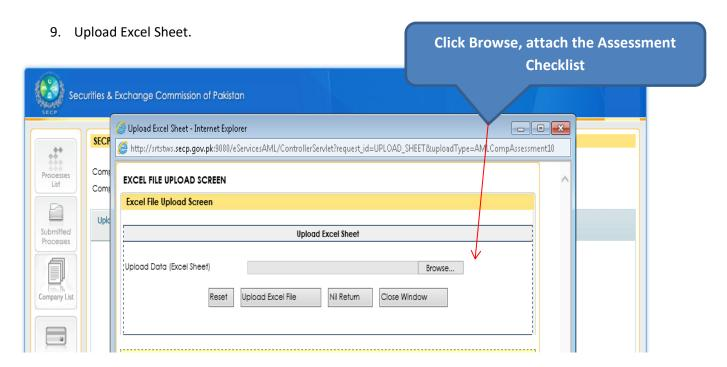


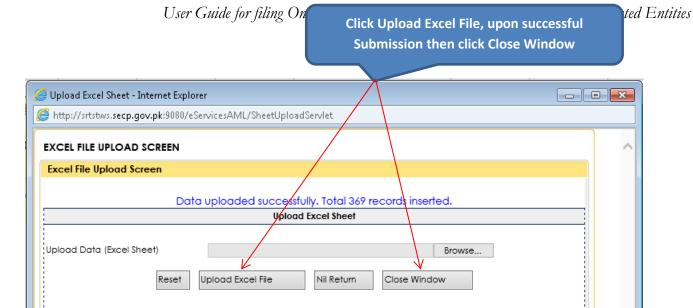
7. In the last, Click Fill AML CFT Compliance Assessment Checklist.

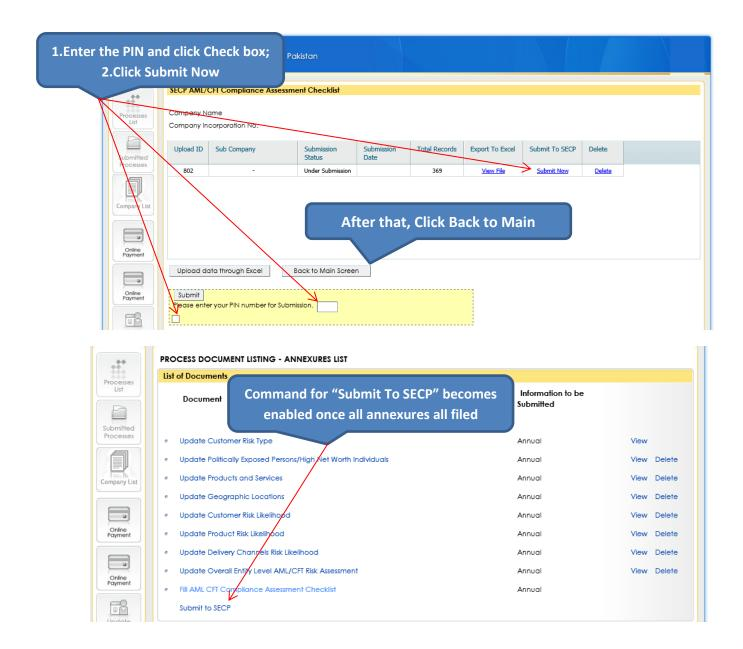



8. Upload data through excel.

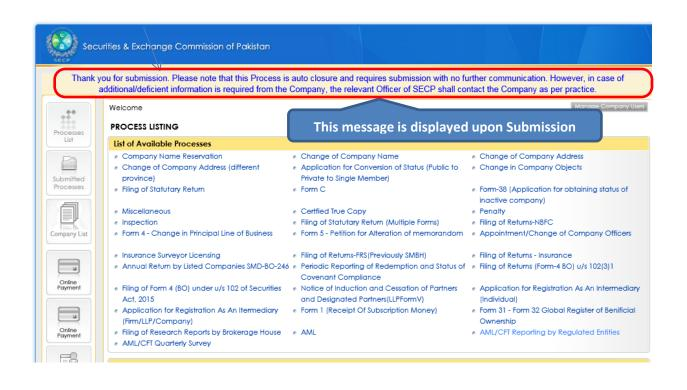












_____***************